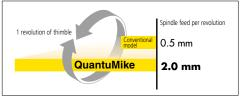
MeasurLink® ENABLED Data Management Software by Mitutoyo Products equipped with the measurement data output function can be connected to the measurement data network system MeasurLink (refer to page A-5 for details).

Micrometer

The origin of Mitutoyo's trustworthy brand of small tool instruments

QuantuMike SERIES 293 — IP65 Micrometer with 2 mm/rev Spindle Feed

- Advanced pioneering technology has created the next generation of micrometer, the most revolutionary advance in micrometer technology since James Watt invented the instrument.
- Faster measurement is achieved by using a coarser thread which feeds the spindle by 2 mm per revolution of the thimble. This increase in thread lead has been made possible thanks to new high precision threadcutting and testing techniques.



• QuantuMike is equipped with a function lock feature to prevent the origin point being moved by mistake during measurement.

8

Function lock



• A graduated scale is provided on the sleeve for use with a reference mark on the thimble so that every millimeter displacement can be checked to provide extra confidence.



• The ratchet thimble mechanism helps ensure repeatable results by transmitting microvibrations along the spindle to the contact face to provide a constant measuring force and encourage good contact with the workpiece. The ratchet works from the thimble as well as the speeder so it is always easy to use – even when making measurements one-handed. The sound of the ratchet provides the user with a sense of confidence and the speeder enables the rapid spindle feed needed when measuring widely different dimensions.



Ratchet-induced microvibrations along the spindle help ensure repeatable measurements.

- A statistical process control system and a measurement network system can be established to share information regarding quality with a model equipped with the data output function. (Refer to page A-3 for details.)
- There is a lineup of convenient Interface Input Tools which enable the conversion of measurement data to keyboard signals and directly input them to cells in off-the-shelf spreadsheet software such as Excel. (Refer to page A-13 for details.)
- Excellent resistance against oil, water and dust (IP65 protection level) enables this product to be used in machining situations that include splashing coolant fluid.
- Measuring faces: Carbide.



These marks indicate that a product has successfully passed IP65-level testing, which is carried out by the independent German certification organization TÜV Rheinland.



MeasurLink[®] ENABLED

Data Management Software by Mitutoyo

293-140-30



293-142-30

An inspection certificate is supplied as standard. Refer to page X for details.

293-141-30

293-143-30

2901

•The name QuantuMike is from Quantum and Micrometer, reflecting our belief this tool represents a quantum leap in micrometer ergonomics.





B

SPECIFICATIONS

Motric

IP Codes

Ŀ

Level 6: Dust -proof.

ind ingress of dust allowed.	
evel 5: Protected against water jets.	
Water projected in jets against the enclosure	
from any direction shall have no harmful effects.	

Technical Data

Technical Data	
Dust/Water protectio	n level: IP65 (IEC60529)* ²
Measuring force:	7 to 12 N*3
Battery:	SR44 (1 pc), 938882,
	for initial operational checks
	(standard accessory)
Length standard:	Electromagnetic rotary sensor
Battery life:	Approx. 1.2 years under normal use
Standard accessories:	Reference bar 1 pc

(except for 0-25 mm (0-1 in) models) Spanner (**301336**), 1 pc

*2 Rustproofing shall be applied after use.

*3 Measuring force when using the speeder ratchet (Apply a measuring force in the same condition as for measurement and then set the origin.)

Functions

Origin point setting (ABS length measurement system): Pressing the ORIGIN button resets the ABS origin at the current spindle position. Origin values can be set depending on each size.

Zero setting (INC length measurement system): A brief press on the ZERO/ABS button sets display to zero at the current spindle position and switches to the incremental (INC) measuring mode. A longer press resets to the ABS measuring mode. Hold:

Pressing the HOLD button freezes the current value in the display. This function is useful for preserving a measurement in situations of poor visibility when the instrument must be moved away from the workpiece before the reading can be recorded.

Function lock:

This function allows the ORIGIN (origin point setting) function and the ZERO (zero setting) function to be locked to prevent these points being reset accidentally.

Auto power ON/OFF:

The reading on the LCD disappears after this instrument is idle for approx. 20 minutes, but the origin point is retained. Turning the spindle causes the reading on the LCD to reappear.

Data output*4:

Models equipped with this function have an output port for transferring measurement data to a Statistical Process Control (SPC) system.

Error alarm:

In case of an overflow on the LCD or a computing error, an error message appears on the LCD, and the measuring function stops. This prevents an instrument from giving an erroneous reading. Also, when the battery voltage drops to a certain level, the low-battery-voltage alarm annunciator appears well before the micrometer becomes unusable

*4: Only for the models with SPC data output

Optional Accessories

(Only for models with data output function) Connecting cables with output switch

1 m: 05CZA662 2 m: 05CZA663 USB Input Tool Direct USB-ITN-B (2 m): 06AFM380B Wireless data output U-WAVE (fit U-WAVE-TM 264-622 (IP67 type) 264-623 (Buzzer type)

Connecting unit for U-WAVE-TM 02AZF310 (IP67 type) Refer to page A-15 for details





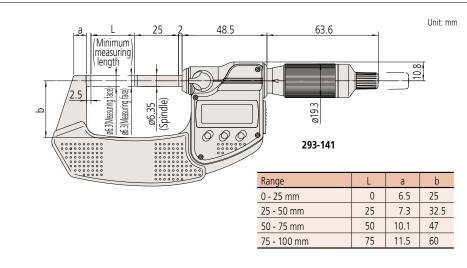
	weuld						
	Order No.	Range	Resolution	Accuracy*1	Flatness	Parallelism	Mass
	293-140-30	0 - 25 mm	0.001 mm	±1μm	- - 0.3 μm	1 µm	265 g
with SPC data	293-141-30	25 - 50 mm					325 g
output	293-142-30	50 - 75 mm				2	465 g
	293-143-30	75 - 100 mm		±2 μm		2 µm	620 g
without SPC data output	293-145-30	0 - 25 mm		±1 μm		1 µm	265 g
	293-146-30	25 - 50 mm					325 g
	293-147-30	50 - 75 mm				2 µm -	465 g
	293-148-30	75 - 100 mm		±2 μm			620 g

*1 Excluding quantizing error of ±1 count

5	1 5						
	Inch/Metric		1				
	Order No.	Range	Resolution	Accuracy*1	Flatness	Parallelism	Mass
	293-180-30	0 - 1 in	0.00005 in/ 0.001 mm	±0.00005 in	- 0.000012 in -	0.00004 in	265 g
with SPC data	293-181-30	1 - 2 in					325 g
output	293-182-30	2 - 3 in				0.00008 in	465 g
	293-183-30	3 - 4 in		±0.0001 in			620 g
	293-185-30	0 - 1 in		±0.00005 in		0.00004 in	265 g
without SPC	293-186-30	1 - 2 in					325 g
data output	293-187-30	2 - 3 in				0.00008 in	465 g
	293-188-30	3 - 4 in		±0.0001 in			620 g

*1 Excluding quantizing error of ±1 count

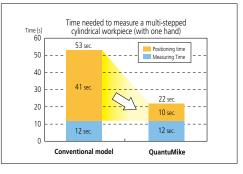
DIMENSIONS



Measuring time on a 6-stepped workpiece with one hand

Thanks to the quick movement, positioning times are reduced by 60 %* and measuring times by 35 % compared with a conventional micrometer.

*According to Mitutoyo's comparison test data for measuring time on typical workpieces.







Mitutoyo

В